Self-Evaluation	Name:
	Teacher:
Social Awareness	Date:

Read each skill and write a check in the box that best identifies your ability.

l can	Almost Always	Sometimes	Still Learning
Look at something from multiple perspectives.			
Be a good listener.			
Appreciate diversity.			
Write thank you notes.			
Respect others.			



Graphic Organizer

Social Awareness

Complete the graphic organizer after reading each article. Write the main idea under the article title and respond to the self-reflection.

Article	More Than One Perspective	Empathy	What Makes a Family?	Our Classroom	Respecting Others
The Main Idea					
Self- Reflection	Describe your perspective.	What does a good listener do?	What does diversity look like in a family?	Describe how your classroom is diverse.	How can you show others respect?

Name:
Teacher:
Date:


Paragraph Response	Name:
	Teacher:
Self-Management	Date:

Why do you think social awareness is important? Write or draw your answer below.



Self-Reflection	Name:
	Teacher:
Social Awareness More Than One Perspective	Date:

Perspectives are the ways we think and feel. Write about the perspectives of the students in the picture below.



Student 1's Perspective:	
Student 2's Perspective:	

Student 3's Perspective:

Draw a scene from your life that includes two perspectives. Then write about the perspectives.

Perspective 1:

Perspective 2:



Journal Entry	Name:
	– Teacher:
Social Awareness More Than One Perspective	Date:

Think of a time when you were scared to tell the truth. Did you tell the truth? Why or why not?



Self-Reflection	Name:
	– Teacher:
Social Awareness Empathy	Date:

List two things that make someone a good listener.

1.			


2.

Describe a time when you were a good listener.

Describe a time when you weren't a good listener.



Feelings	Name:	
	- Teacher:	
Social Awareness Empathy	Date:	



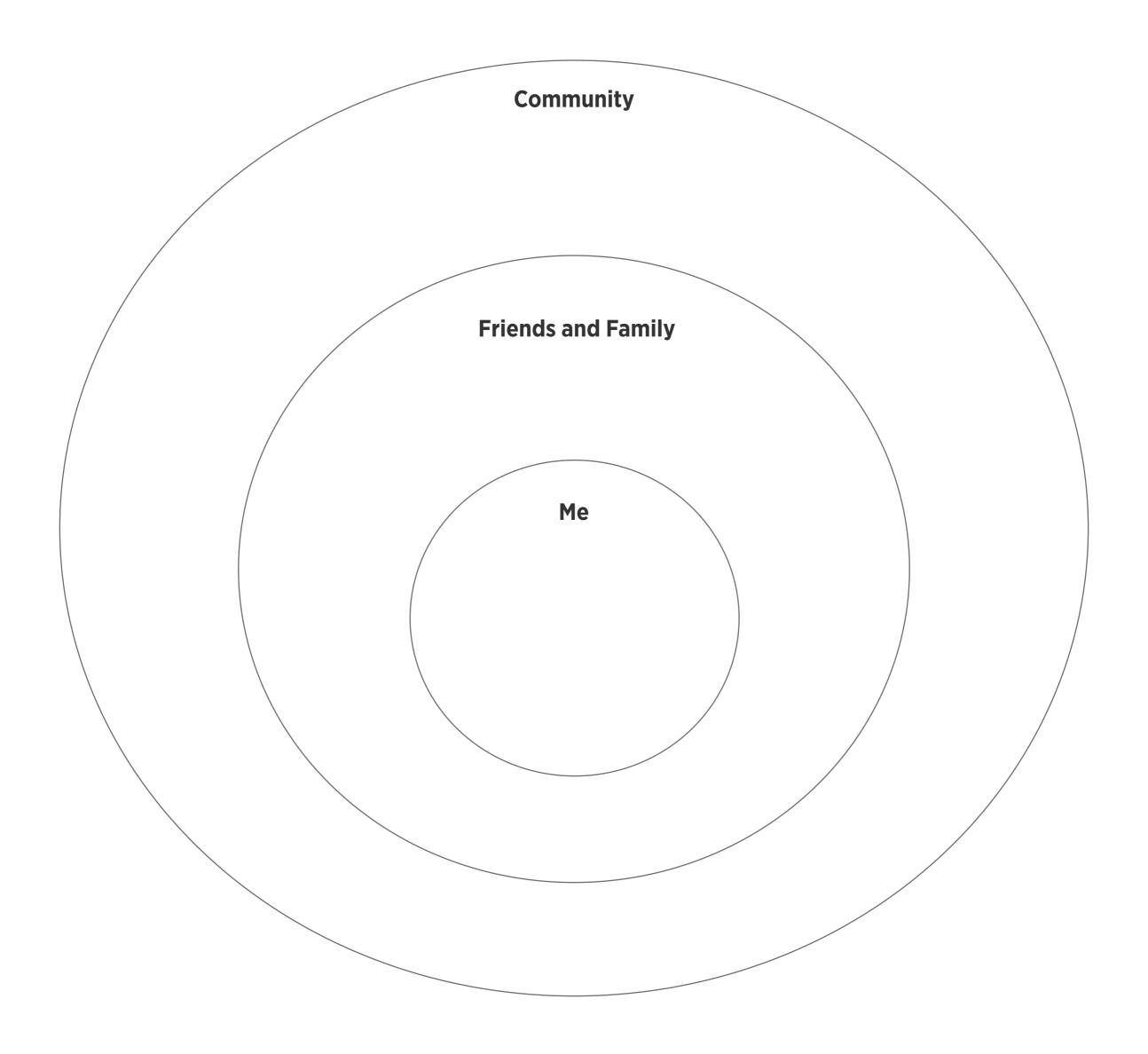
Select one of the emotions above and describe a time you felt that emotion.

l felt	when



Self-Reflection	Name:
	— Teacher:
Social Awareness What Makes a Family?	Date:

In the circles below, write your name, the names of your friends and family, and the names of members of your community who are important to you.





Family Day	Name:
	Teacher:
Social Awareness What Makes A Family?	Date:

Who are some people you would invite if your class had a Family Day? Describe or draw them in the boxes below. Remember, you don't need to be related to them to invite them!

Name:	Name:
Name:	Name:

Name:





A Gift For You	Name:
	Teacher:
Social Awareness What Makes A Family?	Date:

Think of someone you would invite if your class had a Family Day, and write their name below. Remember, you don't need to be related to them to invite them!

Now, write this person a friendly letter or draw them a nice picture in the box below. If you can, give them this page as a gift when you're done!



Self-Reflection	Name:
Social Awareness Our Classroom	Teacher: Date:
Fill in the blanks with your answers.	
My Favorites	My Birthday
Food: Animal:	
Book:	
Subject:	

When I grow up, I want to be

Draw a picture of your family in the box below.


My Family



All About Me: Introducing Myself	Name:
	_ Teacher:
Social Awareness Our Classroom	Date:

Write or draw in the boxes below with information you'd be comfortable sharing with a partner.

What I Look Like	One Of My Friends	Favorite Food
Something I Love	Something I Don't Like	Something I Want
Favorite Subject	Favorite Holiday	Fun Fact About Me





All About Me: What I Learned	Name:
	Teacher:
Social Awareness Our Classroom	Date:

While your partner shares their "Introducing Myself" page with you, write or draw in the box below to keep track of what you learn. Remember you can ask them questions for more information!



A Day in the Life	Name:
	– Teacher:
Social Awareness Our Classroom	Date:

Pretend you're making a ten-minute movie about a day in your life. You're the director, so you get to choose what parts of your life to show! What would you show your classmates? Describe or draw some scenes from your pretend movie in the boxes below.

Scene 1	Scene 2	Scene 3
Scene 4	Scene 5	Scene 6

C	c	n	7
		_	

Scene 7	Scene 8	Scene 9



Self-Reflection	Name:
	—— Teacher:
Social Awareness Respecting Others	Date:

Thank someone who has made a difference in your life.

Dear ______, (the person you are thanking)

Thank you for...

Sincerely,

(your name)



Respecting Cultures	Name:
	Teacher:
Social Awareness Respecting Others	Date:

After learning about your assigned country, write down the following information.

Country's Name:	
Country's Location:	
Country's Languages:	
Country's Foods:	
Country's Holidays:	

Describe or draw what you would do in your assigned country in the box below.

